## **NeuN Antibody**

Reactivity: Human Mouse Rat

Applications: WB IHC ICC/IF FC



www. ab-mart.com.cn 400-6123-828

## Information

Catalog No: T55515

Isotype: Rabbit IgG

**UniProt ID: A6NFN3** 

All Names:FLJ56884; FLJ58356; FOX3; HRNBP3; RBFOX3; NEUN; FOX-3;

Form: Liquid

Storage instructions: Store at +4°C short term. Store at -20°C long term. Avoid freeze / thaw cycle.

Storage buffer: Rabbit IgG in phosphate buffered saline, pH 7.4, 150mM NaCl, 0.02% sodium azide and 50%

glycerol.

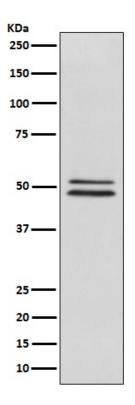
**Purity:** Affinity-chromatography **Molecular Wt.:** 46-55kDa

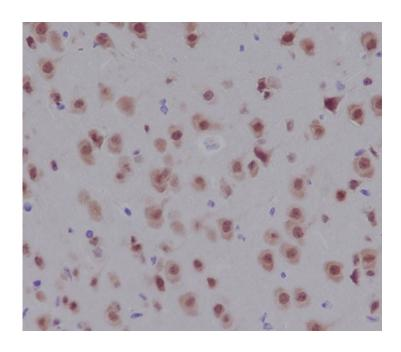
## Application

WB 1:1000~1:2000 IHC 1:500~1:2000 ICC/IF 1:50~1:200 FC 1:50

## Background

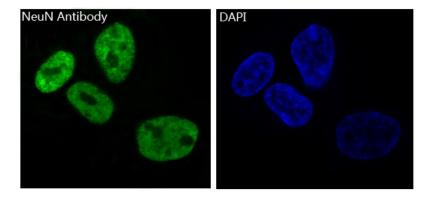
NeuN, also named as FOX3 and RBFOX3, is neuronal-specific nuclear protein with MW 38-50kd(~48kd). It is one of a family of 3 mammalian Fox homologues. FOX3(Or NeuN) functions in RNA-binding protein that regulates alternative splicing events.





Western blot analysis of NeuN expression in human fetal brain lysate.

Immunohistochemical analysis of paraffin-embedded mouse brain, using NeuN Antibody.



 $Immun of luorescent\ analysis\ of\ SH-SY5Y\ cells,\ using\ NeuN\ Antibody\ .$